Rolling-up Plans in Planning and Program Review

Prepared by Keith Wurtz Director, Office of Research & Planning February, 2011 Revised: October, 2011

Prioritizing Objectives at Three Levels

- Department Level
 - Chairs
 - Examples: Business, Economics and Information Technology; Public Safety and Services; English and Reading
- Division Level
 - Deans
 - Arts and Sciences; Career Education & Human Development; Instructional Support
- Area
 - Administrative Services, Instruction, President, Student Services

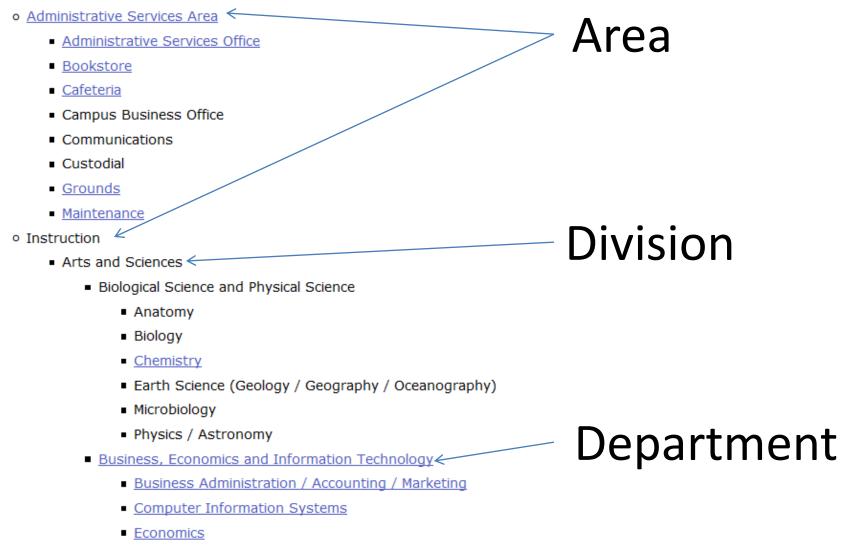
Logging-In

- When a Chair, Dean, VP, or the President logs in they have the ability to...
 - ...not only create and edit a Department, Division, or Area plan
 - ...but they can also roll up the goals and resource requests for the Department, Division, or Area
- Chair \rightarrow Department
- Dean \rightarrow Division
- VPs/President → Area

Available Submitted Plans

You may view submitted plans for these entities. Entities without a link do not have any submitted plans available for viewing.

CHC



Communication and Language

 Step 1 – Click on the Department, Division, or Area Level

• <u>Test Parent</u>

- <u>Test 1</u>
- <u>Test 2</u>
- District
 - Distributed Education and Technology Services
 - Distributed Education
 - <u>District Computing Services Administrative Services</u>
 - District Computing Services Technical Services
 - EduStream
 - Print Shop
 - District Police Department
 - EDTC

Step 2 – Click on "Create Plan"

Plans for Test Parent

- ≯• <u>Create Plan</u>
 - Create Plan by Copy
 - Name: New Test Div Plan Version: 2 Group: 2010 - 2011 Type: CHC Program Review Last Modified On: 10/12/2010 3:33:13 PM Last Modified By: Keith Wurtz State: Locked for Editing State By: Keith Wurtz
 - o Edit Plan
 - <u>View Versions</u>
 - <u>View Objective Priority List</u>
 - <u>Reports</u>
 - <u>View Plan</u>
 - Submit Plan (Draft)
 - Submit Plan (Finalized)
 - In order to delete this plan, it must be unlocked.
 - In order to comment on this plan, it must be submitted and not locked.

 Step 3 – Add a Plan Name, Plan Type, and Plan Group

Plans for Test Parent >> New Plan

Entity Name :	Test Parent		
* Plan Name :	Test Plan Roll-Up		
* Plan Type	CHC Roll Up Plan	~	CHC Roll Up Plan
* Plan Group	2010 - 2011 🔻		

This Entity has children. Please select plans below to roll up their Goals and Resource Requests.

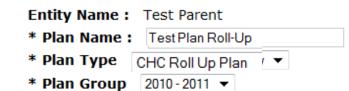
Test 2: Copy of Test 2 Program Review	
Test 1: Test Unit Plan 1	

Are you sure you want to create a new plan for this entity?

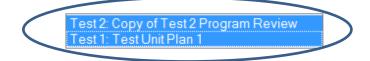


 Step 4 – Select the plans while holding down the control key

Plans for Test Parent >> New Plan



This Entity has children. Please select plans below to roll up their Goals and Resource Requests.



Are you sure you want to create a new plan for this entity?



- Step 5 Click
 - "Yes"

Plans for Test Parent >> New Plan

Entity Name :	Test Parent	
* Plan Name :	Test Plan Roll-Up	
* Plan Type	CHC Roll Up Plan	· •
* Plan Group	2010 - 2011 💌	

This Entity has children. Please select plans below to roll up th

Test 2: Copy of Test 2 Program Review Test 1: Test Unit Plan 1

Are you sure you want to create a new plan for this entity?

No Yes

- The new roll-up plan has been created
- You can view and edit the plan and objectives just like you can with other plans

• Name: Test Plan Roll-Up Version: 1 Group: 2010 - 2011 Type: CHC Roll Up Plan Last Modified On: 2/9/2011 9:25:25 AM Last Modified By: Keith Wurtz State: Available for Editing State By: Keith Wurtz

- <u>Edit Plan</u>
- <u>View Versions</u>
- <u>View Objective Priority List</u>
- <u>Reports</u>
- <u>View Plan</u>
- Submit Plan (Draft)
- Submit Plan (Finalized)
- <u>Delete Plan</u>

 $\circ\,$ In order to comment on this plan, it must be submitted and not locked.

Step 6 – Click on "Reports" to roll-up the objectives and resources into Excel

Name: Test Plan Roll-Up
 Version: 1
 Group: 2010 - 2011
 Type CHC Roll Up Plan
 Last Modified On: 2/9/2011 9:25:25 AM
 Last Modified By: Keith Wurtz
 State: Available for Editing
 State By: Keith Wurtz

• Edit Plan

<u>View Versions</u>

<u>View Objective Priority List</u>

• <u>Reports</u>

• View Plan

- Submit Plan (Draft)
- Submit Plan (Finalized)

• Delete Plan

• In order to comment on this plan, it must be submitted and not locked.

 Step 7 – Click on "Priority Report" to roll-up the objectives and resources into Excel

🅹 Planning & Program Review - Mozilla Firefox											
<u>File Edit View History Bookmarks Tools H</u> elp											
C X 🛆 (A craftonhills.edu https://www.craftonhills.edu/ProgramReview/Plan.asp>											
🖻 Most Visited 🗋 Getting Started 🔜 Latest Headlines											
A Planning & Program Review											
Planning & Program Review											

 For each program the following fields are exported to Excel: Department, Department Priority, Unit, Unit Priority, Objective ID, Objective Description, Resource ID, Resource Description, Resource Type, Year 1-3 Cost, and Year 1-3 Savings

2	· · · ·	× 🗋 🞽	i 🖬 🖨 🛕 🕇	⊽ (@ ۴			- 1	-	Table To	ols Pric	orityRep	ort-1.xls	x [Read-C	Only] - Micro	osoft Excel					
U	Home	Insert	Page Layout	Formulas	Data	Review	View	Acrobat	Desig	n										
Nor	Layout	Page Break Preview orkbook Vi	Views Screen	Rule Grid Mes		 Formula Ba Headings 	r C	100	Selection	New Window	Arrange All	Freeze	Split Hide	≣‡ Synchro	i de by Side onous Scrolling Window Position	Save Workspace	Switch Windows •	Macros		
	A1		(Departn		That		2001						Window				(macros)		
	А		В		С	D		E			F			G		Н		I		J
1	Departme	ent 🔽 D	epartment Pr	iority 🔽	Unit	Unit Priori	ty 🔽	Objectiv	e Id 🔽 🕻	bjectiv	e Descri	ption	💌 Reso	ource Id 🔽	Resource D	escription	💌 Res	ource Ty	pe 🔽	Year 1 Cost
2	Test Pare	nt		1	Test 1		1	1.1	1	lunc dui	sapien,	pulvina	ar ne 1.1.1	L	Printing cos	sts for X,000	0 fou OnG	Going		3
3	Test Pare	nt		6	Test 1		6	1.2	F	ellentes	que lob	ortis fa	cilisis aug	gue. Pellent	tesque lobort	tis pharetra	sem id al	iquam. V	ivamus	dictum est ve
4	Test Pare	nt		3	Test 1		3	1.3	a	sef										
5	Test Pare	nt		2	Test 1		2	1.4	a	sdf										
6	Test Pare	nt		1	Test 2		1	2.1	S	alfjsladjl	kf		2.1.1	L	I-phone		One	Time		
7	Test Pare	nt		4	Test 1		4	3.1	C	oiahf yas	yu yada	879 8y								
8	Test Pare	nt		5	Test 1		5	4.1	k	i iu ihlkj	l adf as	df								
0					Î															

• Important to Remember

- Only Plans that are (Finalized) are rolled-up

Questions



