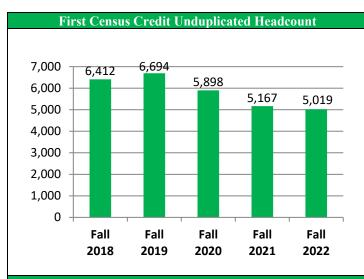
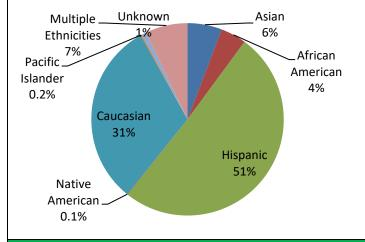


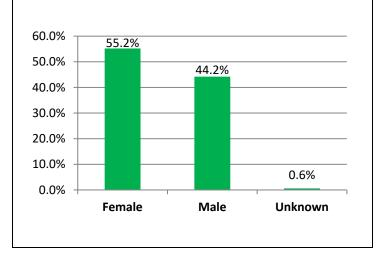
Fall 2022 Semester CHC Credit Enrollment Data

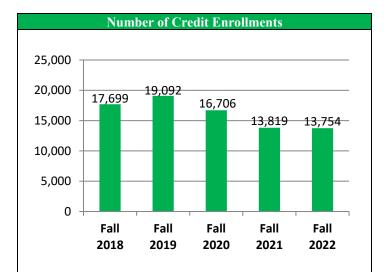


Fall 2022 Student Ethnicity



Fall 2022 Student Gender





Fall 2022 Student Ethnicity

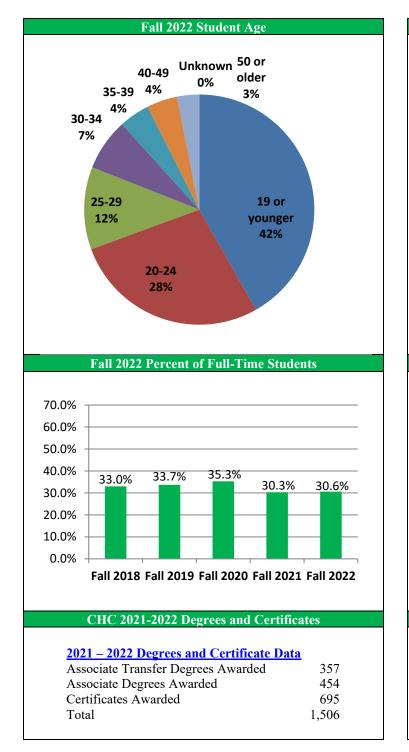
Student Ethnicity	#	%
Asian	291	5.8
African American	214	4.3
Hispanic	2,545	50.7
Native American	7	0.1
Caucasian	1,560	31.1
Pacific Islander	8	0.2
Unknown	39	0.8
Multiple Ethnicities	355	7.1

Fall 2022 Student Gender

Student Gender	#	%
Female	2,772	55.2
Male	2,218	44.2
Unknown	29	0.6



Fall 2022 Semester CHC Credit Enrollment Data



Fall 2022 Student Age			
~		. (
Student Age	#	%	
19 or younger	2,099	41.8	
20 - 24	1,385	27.6	
25 – 29	581	11.6	
30 - 34	364	7.3	
35 – 39	217	4.3	
40 - 49	214	4.3	
50 or older	157	3.1	
Unknown	2	0.0	
Fall 2022 Mean Age		24.1	
Fall 2022 Median Age		20	
Fall 2022 Most Frequent Age (Mode)		18	

Fall 2022 Full-Time/Part-Time Student Enrollment

Full/Part-Time Status	#	%
Full-Time Students	1,537	30.6
Part-Time Students	3,482	69.4
Fall 2021 Mean Units Fall 2021 Median Units		
Fall 2021 Most Frequent Units (Mode)		4

CHC Fall 2021 Student Transfers

Fall 2021 Transfer Data (<u>CSU Analytics</u> & <u>UC</u>)	
To University of California (UC)	71
To California State University (CSU)	258