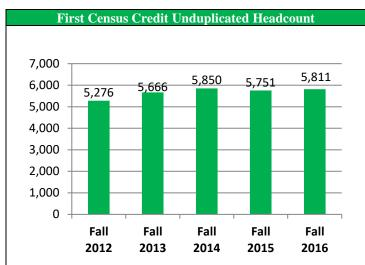
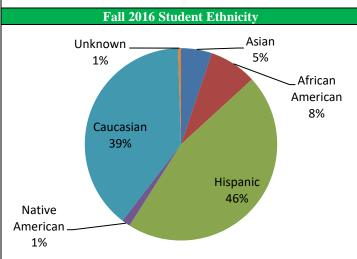
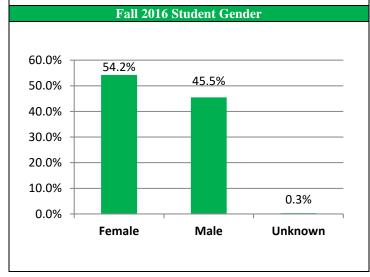
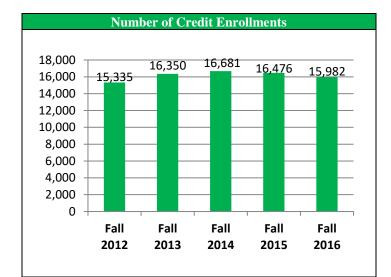


Fall 2016 Semester CHC Credit Enrollment Data









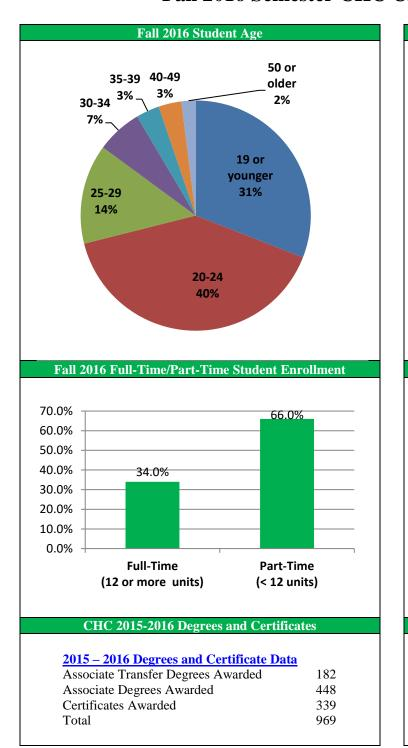
Fall 2016 Student Ethnicity

Student Ethnicity	#	%
Asian	303	5.2
African American	465	8.0
Hispanic	2,664	45.8
Native American	79	1.4
Caucasian	2,271	39.1
Unknown	29	.5

tudent Gender	#	%
Semale	3,148	54.2
⁄Iale	2,643	45.5
Jnknown	20	0.3



Fall 2016 Semester CHC Credit Enrollment Data



Fall 2016 Stu	dent Age	
Student Age	#	%
19 or younger	1,797	30.9
20 – 24	2,333	40.1
20 - 24 $25 - 29$	2,333 816	14.0
30 - 34	371	6.4
35 – 39	193	3.3
40 – 49	185	3.2
50 or older	116	2.0
30 of older	110	2.0
Fall 2016 Mean Age		23.8
Fall 2016 Median Age		23.6
Fall 2016 Most Frequent A	go (Modo)	19
Fan 2010 Wost Frequent A	ge (Mode)	19
Fall 2016 Full-Time/Part-Ti	C4 I a II	
	me Student E	nronment
	me Student E	nronment
	me Student E	nronment
	me Student E	nronment %
Full/Part-Time Status Full-Time Students	#	
Full/Part-Time Status Full-Time Students	# 1,976	%
Full/Part-Time Status	#	% 34.0
Full/Part-Time Status Full-Time Students Part-Time Students	# 1,976	% 34.0 66.0
Full/Part-Time Status Full-Time Students Part-Time Students Fall 2016 Mean Units	# 1,976	% 34.0 66.0 9.4
Full/Part-Time Status Full-Time Students Part-Time Students Fall 2016 Mean Units Fall 2016 Median Units	# 1,976 3,835	% 34.0 66.0
Full/Part-Time Status Full-Time Students Part-Time Students Fall 2016 Mean Units	# 1,976 3,835	% 34.0 66.0 9.4 9
Full/Part-Time Status Full-Time Students Part-Time Students Fall 2016 Mean Units Fall 2016 Median Units	# 1,976 3,835	% 34.0 66.0 9.4 9
Full/Part-Time Status Full-Time Students Part-Time Students Fall 2016 Mean Units Fall 2016 Median Units	# 1,976 3,835	% 34.0 66.0 9.4 9
Full/Part-Time Status Full-Time Students Part-Time Students Fall 2016 Mean Units Fall 2016 Median Units	# 1,976 3,835	% 34.0 66.0 9.4 9
Full/Part-Time Status Full-Time Students Part-Time Students Fall 2016 Mean Units Fall 2016 Median Units	# 1,976 3,835	% 34.0 66.0 9.4 9
Full/Part-Time Status Full-Time Students Part-Time Students Fall 2016 Mean Units Fall 2016 Median Units	# 1,976 3,835	% 34.0 66.0 9.4 9
Full/Part-Time Status Full-Time Students Part-Time Students Fall 2016 Mean Units Fall 2016 Median Units Fall 2016 Most Frequent U	# 1,976 3,835 Inits (Mode)	% 34.0 66.0 9.4 9 4
Full/Part-Time Status Full-Time Students Part-Time Students Fall 2016 Mean Units Fall 2016 Median Units	# 1,976 3,835 Inits (Mode)	% 34.0 66.0 9.4 9 4
Full/Part-Time Status Full-Time Students Part-Time Students Fall 2016 Mean Units Fall 2016 Median Units Fall 2016 Most Frequent U	# 1,976 3,835 Inits (Mode)	% 34.0 66.0 9.4 9 4
Full/Part-Time Status Full-Time Students Part-Time Students Fall 2016 Mean Units Fall 2016 Median Units Fall 2016 Most Frequent U	# 1,976 3,835 inits (Mode)	% 34.0 66.0 9.4 9 4
Full/Part-Time Status Full-Time Students Part-Time Students Fall 2016 Mean Units Fall 2016 Median Units Fall 2016 Most Frequent U CHC 2015-2016 Stu	# 1,976 3,835 Inits (Mode) Ident Transfel SU Analytics	% 34.0 66.0 9.4 9 4
Full/Part-Time Status Full-Time Students Part-Time Students Fall 2016 Mean Units Fall 2016 Median Units Fall 2016 Most Frequent U CHC 2015-2016 Students 2015-2016 Transfer Data (C) To University of California (U)	# 1,976 3,835 inits (Mode) CSU Analytics JC)	% 34.0 66.0 9.4 9 4
Full/Part-Time Status Full-Time Students Part-Time Students Fall 2016 Mean Units Fall 2016 Median Units Fall 2016 Most Frequent U CHC 2015-2016 Stu	# 1,976 3,835 inits (Mode) CSU Analytics JC)	% 34.0 66.0 9.4 9 4