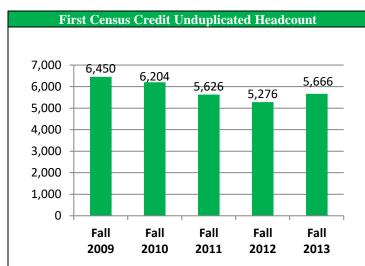
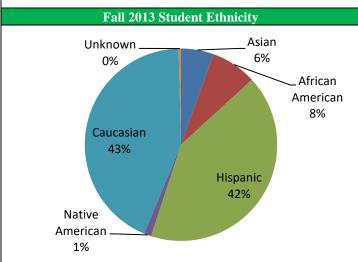
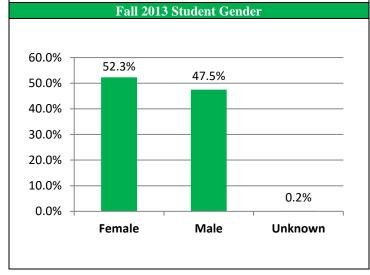
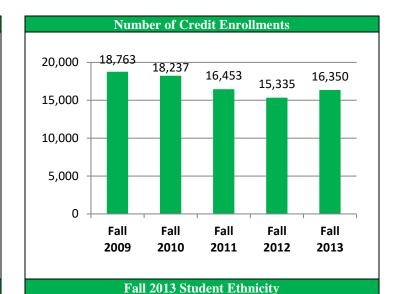


Fall 2013 Semester CHC Credit Enrollment Data









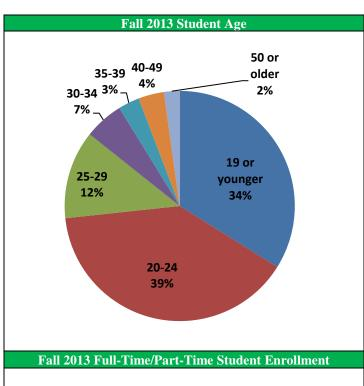
Student Ethnicity	#	%
Asian	309	5.5
African American	438	7.7
Hispanic	2,373	41.9
Native American	67	1.2
Caucasian	2,458	43.4
Unknown	21	.4

Student Gender	#	%
Female	2,962	52.3
Male	2,691	47.5
Unknown	13	0.2

Fall 2013 Student Gender



Fall 2013 Semester CHC Credit Enrollment Data



70.0% _T			62.0%	
60.0%			62.0%	
50.0%				
40.0%	38.0%			
30.0%				
20.0%				
10.0%				
0.0%		ı		
	Full-Time		Part-Time	
	(12 or more un	its) (< 12 units)

	Degrees an	

2012 – 2013 Degrees and Certificate Data		
Associate Degrees Awarded	441	
Certificates Awarded	290	
Total	731	

Student Age	#	%
19 or younger	1,921	33.9
20 - 24	2,232	39.4
25 - 29	702	12.4
30 - 34	310	5.5
35 - 39	172	3.0
40 - 49	205	3.6
50 or older	123	2.2
Unknown	1	0.0
Fall 2013 Average Age		24.0

T 11 4040	TO 33 PERS / 175	4 PR1 C4 1	4 77 11 4
RAII ZOLK	KIIII-TIME/PS	art-Time Studer	it Enrollment

Full/Part-Time Status	#	%
Full-Time Students	2,152	38.0%
Part-Time Students	3,514	62.0%
Fall 2013 Average Units		9.4

CHC 2011-2012 Student Transfers

2011-2012 Transfer Data (CSU Analytics & UC)

To University of California (UC)	38
To California State University (CSU)	263