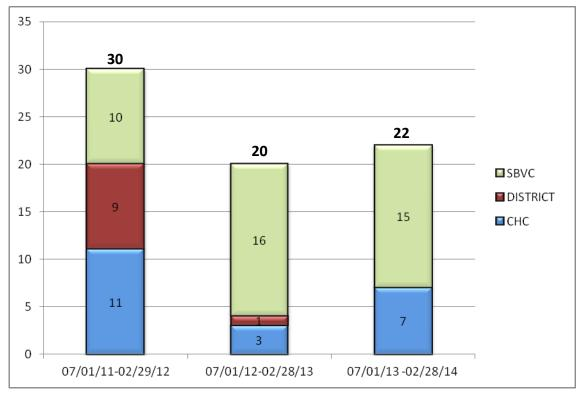
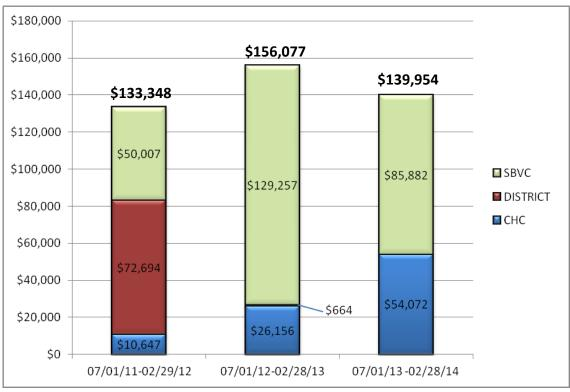
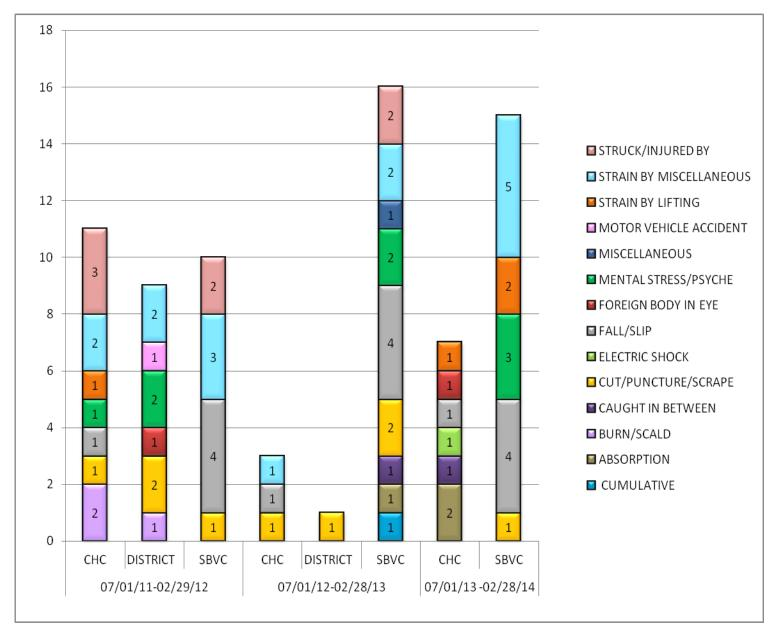
SBCCD - District-Wide Comparison





*Claims Valued as of 2/28/2014

Cause of Injury by Location



- o Refer to your accident investigation reports for further detail on location specific injuries. If additional information is needed you may contact Amalia Perez in Human Resources at (909) 382-4047 or by email at amperez@sbccd.cc.ca.us.
- For a Glossary of Terms for the causes of injury please go to the EH&S Website at: http://www.sbccd.org/~/media/Files/SBCCD/District/EHS/WC-CauseofInjuryGLOSSARY%200F%20TERMS.ashx.

*Claims Valued as of 2/28/2014

2

SBCCD – District-Wide Claim Comparison

FISCAL YEAR 07/01/11-02/29/12	CHC	CAUSE BURN/SCALD	OCCUPATION	Claims	Incurred
07/01/11-02/29/12	CHC	DLIDNI/CCALD			
		BURIN/SCALD	FIRE TECH SPECIALIST	1	\$1,131
			TEACHER	1	\$0
		BURN/SCALD Total		2	\$1,131
		CUT/PUNCTURE/SCRAPE	MAINTENANCE	1	\$0
		FALL/SLIP	ADMINISTRATIVE	1	\$63
		MENTAL STRESS/PSYCHE	CLERICAL	1	\$7,465
		STRAIN BY LIFTING	LAB TECHNICIAN	1	\$481
		STRAIN BY MISCELLANEOUS	SECURITY	1	\$373
			STUDENT WORKER	1	\$658
		STRAIN BY MISCELLANEOUS Total		2	\$1,031
		STRUCK/INJURED BY	CUSTODIAN	1	\$0
			STUDENT WORKER	1	\$299
			TEACHER	1	\$177
		STRUCK/INJURED BY Total		3	\$476
	DISTRICT	BURN/SCALD	CLERICAL	1	\$220
		BURN/SCALD Total		1	\$220
		CUT/PUNCTURE/SCRAPE	POLICE OFFICER	1	\$699
			STUDENT WORKER	1	\$20
		CUT/PUNCTURE/SCRAPE Total		2	\$718
		FOREIGN BODY IN EYE	TEACHER	1	\$239
		MENTAL STRESS/PSYCHE	CLERICAL	1	\$45,000
		-	SECURITY	1	\$24,507
		MENTAL STRESS/PSYCHE Total		2	\$69,507
		MOTOR VEHICLE ACCIDENT	SECURITY	1	\$952
		STRAIN BY MISCELLANEOUS	CLERICAL	1	\$23
			ENGINEER	1	\$1,035
		STRAIN BY MISCELLANEOUS Tot	l	2	\$1,058
	SBVC	CUT/PUNCTURE/SCRAPE	CUSTODIAN	1	\$37,476
		FALL/SLIP	CHILD DEVELOPMENT ASSISTANT	1	\$363
		, -	CLERICAL	1	\$630
			CUSTODIAN	1	\$0
			INTERPRETING SERVICES SPECIALIST	1	\$2,788
		FALL/SLIP Total		4	\$3,781
		STRAIN BY MISCELLANEOUS	CUSTODIAN	1	\$1,130
			MAINTENANCE	2	\$5,033
		STRAIN BY MISCELLANEOUS Tot	l	3	\$6,162
		STRUCK/INJURED BY	LAB TECHNICIAN	1	\$966
			TEACHER	1	\$1,622
		STRUCK/INJURED BY Total	TENOREN	2	\$2,588
07/01/11-02/29/12 Total		- The state of the		30	\$133,348

*Claims Valued as of 2/28/2014

SBCCD – District-Wide Claim Comparison

FISCAL YEAR	LOCATION	CAUSE	OCCUPATION	# of Claims	Total Incurred
07/01/12-02/28/13	СНС	CUT/PUNCTURE/SCRAPE	CUSTODIAN	1	\$568
		FALL/SLIP	MAINTENANCE	1	\$7,210
		STRAIN BY MISCELLANEOUS	CUSTODIAN	1	\$18,378
	DISTRICT	CUT/PUNCTURE/SCRAPE	PRINTER/REPRODUCTION OPERATOR	1	\$664
	SBVC	CUMULATIVE	CHILD DEVELOPMENT ASSISTANT	1	\$17,902
		ABSORPTION	CUSTODIAN	1	\$1,815
		CAUGHT IN BETWEEN	AIDE	1	\$801
		CUT/PUNCTURE/SCRAPE	CUSTODIAN	1	\$409
			STUDENT WORKER	1	\$5,914
		CUT/PUNCTURE/SCRAPE Total		2	\$6,323
		FALL/SLIP	CLERICAL	1	\$1,607
			CUSTODIAN	2	\$588
			SECURITY	1	\$546
		FALL/SLIP Total		4	\$2,741
		MENTAL STRESS/PSYCHE	CHILD DEVELOPMENT TEACHER	1	\$17,966
			TEACHER	1	\$25,500
		MENTAL STRESS/PSYCHE Total		2	\$43,466
		MISCELLANEOUS	CLERICAL	1	\$378
		STRAIN BY MISCELLANEOUS	CUSTODIAN	2	\$55,218
		STRAIN BY MISCELLANEOUS Total		2	\$55,218
		STRUCK/INJURED BY	CLERICAL	1	\$612
			CUSTODIAN	1	\$0
		STRUCK/INJURED BY Total		2	\$612
07/01/12-02/28/13 Total				20	\$156,077

*Claims Valued as of 2/28/2014

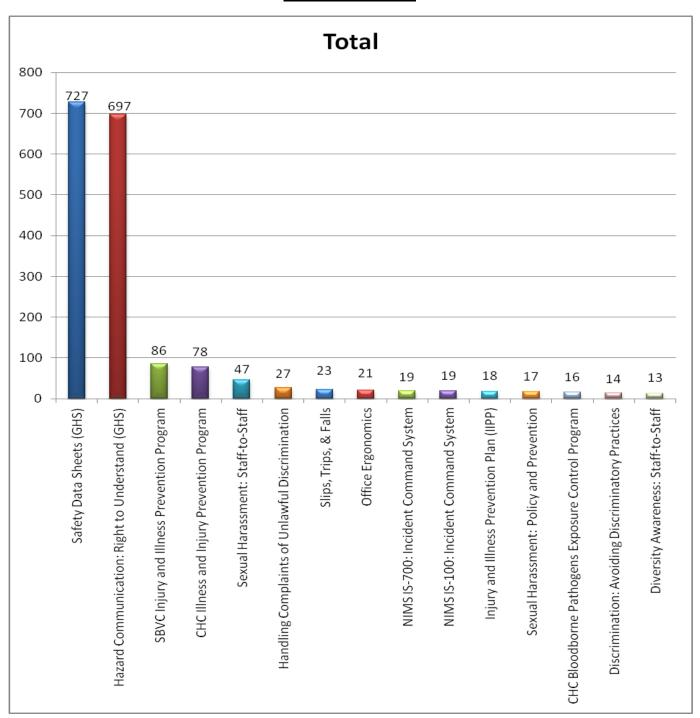
4

07/01/13 -02/28/14	СНС	ABSORPTION	STUDENT WORKER	2	\$230
		ABSORPTION Total		2	\$230
		CAUGHT IN BETWEEN	CUSTODIAN	1	\$1,500
		ELECTRIC SHOCK	MAINTENANCE	1	\$290
		FALL/SLIP	FOOD SERVICE	1	\$51,726
		FOREIGN BODY IN EYE	MAINTENANCE	1	\$326
		STRAIN BY LIFTING	CHILD DEVELOPMENT ASSISTANT	1	\$0
	SBVC	CUT/PUNCTURE/SCRAPE	FOOD SERVICE	1	\$359
		FALL/SLIP	CHILD DEVELOPMENT ASSISTANT	1	\$11,113
			CHILD DEVELOPMENT TEACHER	1	\$209
			TEACHER	2	\$800
		FALL/SLIP Total		4	\$12,122
		MENTAL STRESS/PSYCHE	AIDES	1	\$141
			COUNSELOR	1	\$309
			TEACHER	1	\$0
		MENTAL STRESS/PSYCHE Total		3	\$450
		STRAIN BY LIFTING	ADMINITRATIVE	1	\$1,600
			CLERICAL	1	\$1,200
		STRAIN BY LIFTING Total		2	\$2,800
		STRAIN BY MISCELLANEOUS	CLERICAL	1	\$12,135
			CUSTODIAN	3	\$54,831
			TEACHER	1	\$3,185
		STRAIN BY MISCELLANEOUS Total		5	\$70,151
07/01/13 -02/28/14 Total				22	\$139,954
Grand Total				72	\$429,379

*Claims Valued as of 2/28/2014

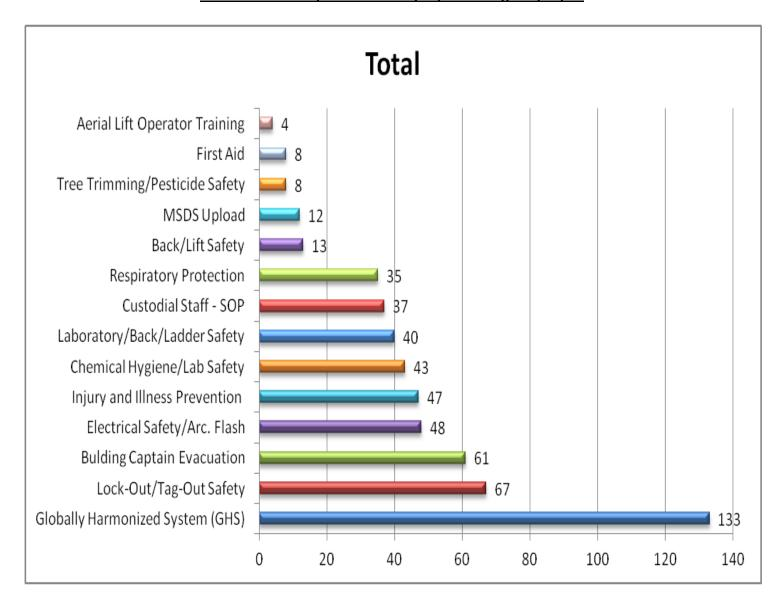
5

Keenan SafeColleges Online Courses Completed from 07/01/13 through 02/28/13 Top 15 Completions



*Claims Valued as of 2/28/2014

<u>Keenan SafeColleges</u> <u>Live Courses Completed from 07/01/13 through 02/28/14</u>



*Claims Valued as of 2/28/2014

7