# Overview of Crafton Hills College

DSP Committee October 31, 2012

## Presentation Overview

CB

- Regional and College Demographics
- व्य Educational Master Plan
- Financial Overview
- Grants and Resource Development
- <sup>™</sup> Facilities
- Representation Professional Development
- Student Learning and Success

# 2010 Age Distribution



Source: American Community Survey, 2010. IE Quarterly Economic Report. (2012). San Bernardino Associated Governments (SANBAG), 24(3), Retrieved October 18, 2012 from http://sanbag.ca.gov/news/publications/03-2012\_QER.pdf

# Age Distribution for the Inland Empire and Crafton Hills College

0	T
	J

Age	Crafton	CHC PSA*	Inland Empire**
18-19	33.0%	4.0%	4.5%
20-24	39.8%	9.0%	10.8%
25-29	11.6%	9.8%	9.6%
30-34	5.2%	8.8%	9.2%
35-39	3.2%	8.8%	9.1%
40-49	4.5%	16.9%	18.8%
50 and older	2.7%	42.7%	38.0%

Note: Percentages for the CHC PSA and IE are calculated without those who are 17 years old or older. \*CHC PSA – Crafton Hills College Primary Service Area includes Beaumont, Calimesa, Mentone, Redlands, and Yucaipa.

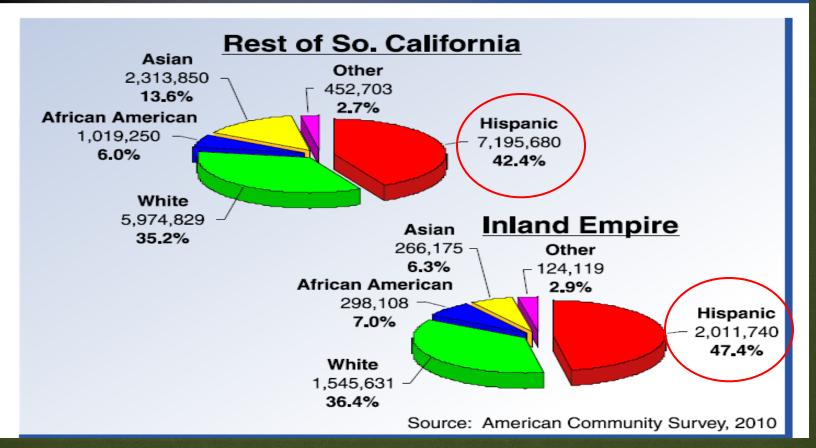
Sources: 2011 American Community Survey 1-Year Estimates, 2009-2011 American Community Survey 3-Year Estimates, and 2006-2010 American Community Survey 5-Year Estimates

<sup>\*\*</sup>The Inland Empire percentages do not match the prior slide because the data in the prior slide are from the 2010 American Community Survey, not the 2011 American Community Survey.

#### 2010 Ethnic Distribution

OB

5 ETHNIC DISTRIBUTION
Inalnd Empire vs. Balance of Southern California, 2010



Source: IE Quarterly Economic Report. (2012). San Bernardino Associated Governments (SANBAG), 24(3), Retrieved October 18, 2012 from http://sanbag.ca.gov/news/publications/03-2012\_QER.pdf

# Ethnic Distribution for the Inland Empire and Crafton Hills College

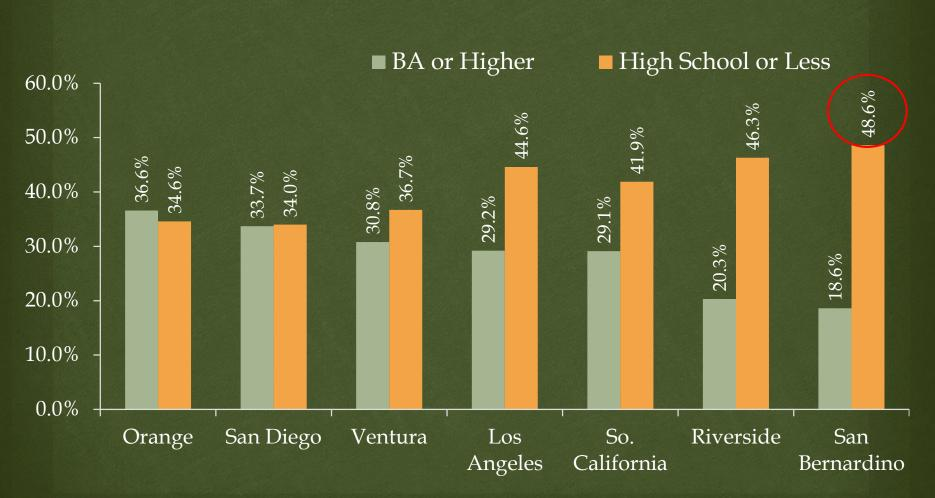
Ethnicity	Crafton	CHC PSA	Inland Empire
Asian	4.6%	6.6%	6.4%
African American	5.2%	4.6%	6.9%
Caucasian	49.4%	57.2%	35.9%
Hispanic	39.4%	29.0%	47.9%
Other	1.4%	2.6%	2.9%

<sup>\*</sup>CHC PSA - Crafton Hills College Primary Service Area includes Beaumont, Calimesa, Mentone, Redlands, and Yucaipa.

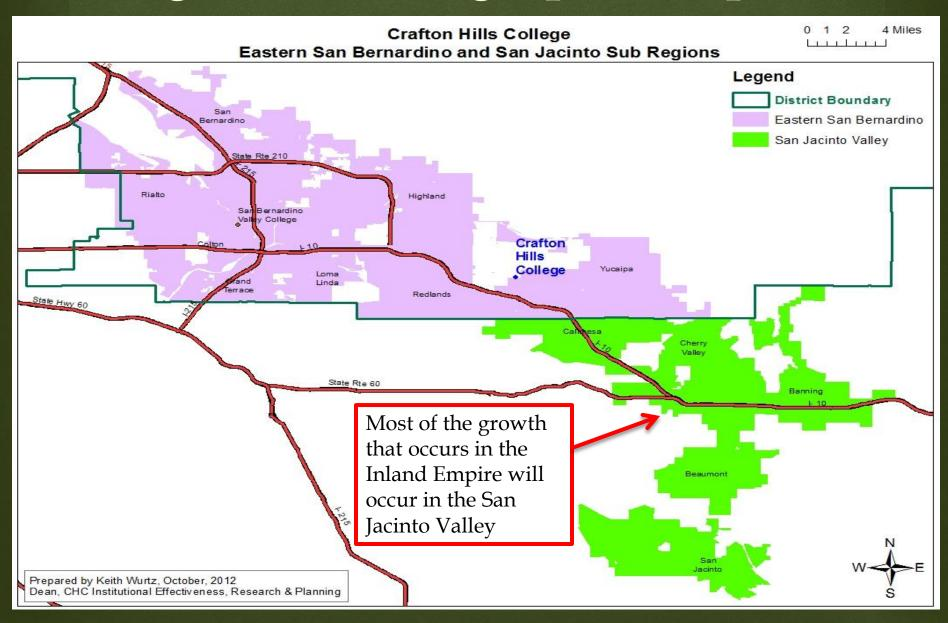
Sources: 2011 American Community Survey 1-Year Estimates, 2009-2011 American Community Survey 3-Year Estimates, and 2006-2010 American Community Survey 5-Year Estimates

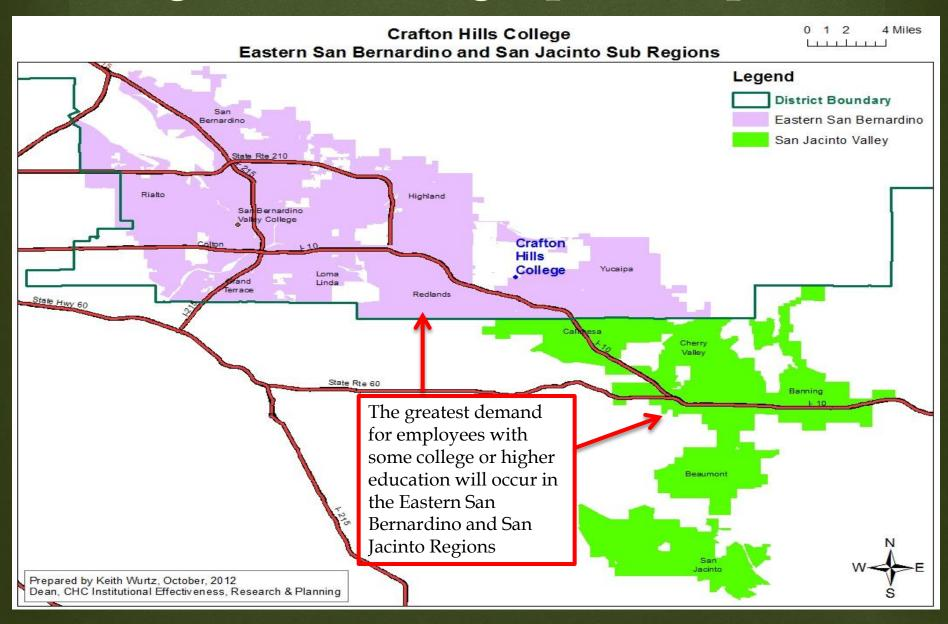
<sup>\*\*</sup>The Inland Empire percentages do not match the prior slide because the data in the prior slide are from the 2010 American Community Survey, not the 2011 American Community Survey.

#### 2010 Educational Attainment



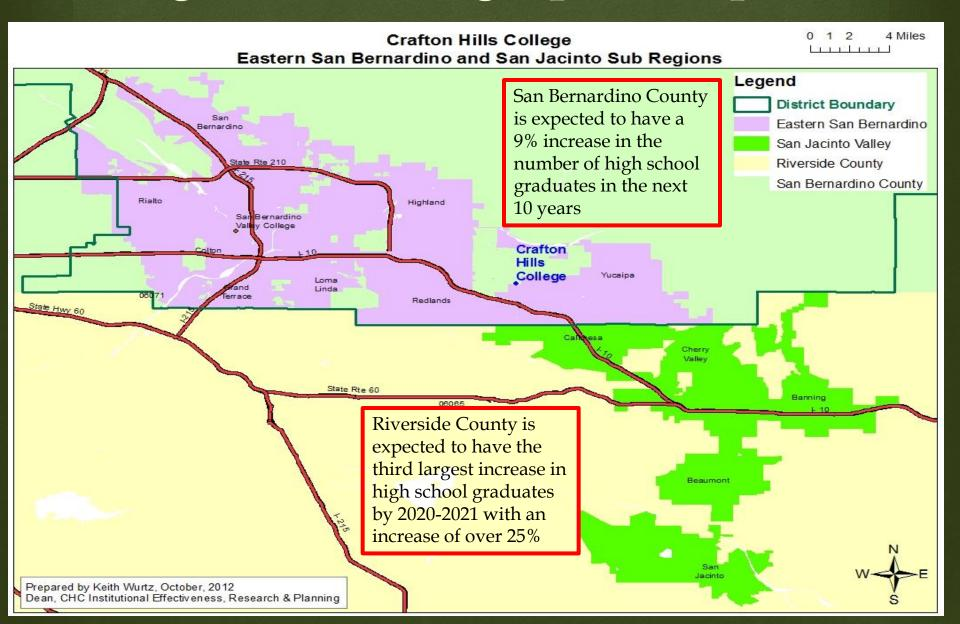
Source: IE Quarterly Economic Report. (2012). San Bernardino Associated Governments (SANBAG), 24(3), Retrieved October 18, 2012 from http://sanbag.ca.gov/news/publications/03-2012\_QER.pdf



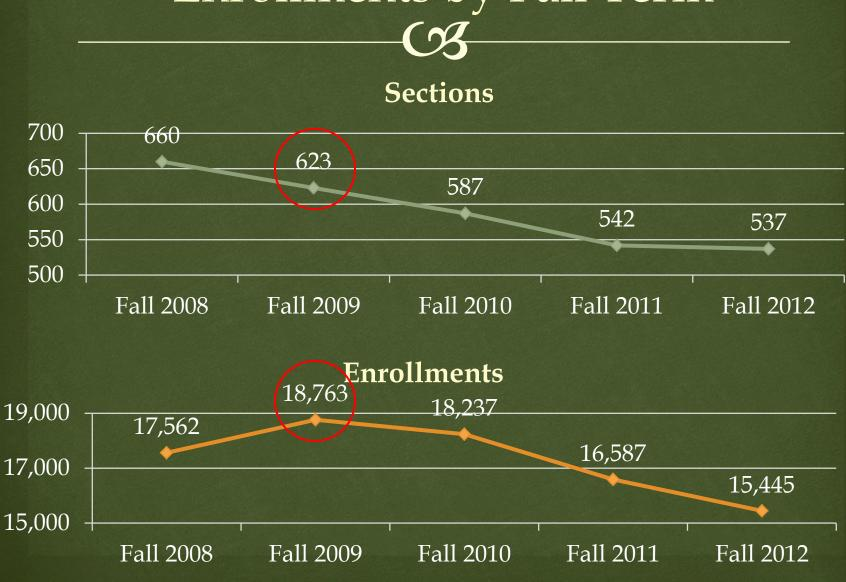


CB

The number of high school graduates in California is expected to decrease by 16,000 graduates by 2020-2021



# Number of CHC Sections and Enrollments by Fall Term



# CHC Unduplicated Annual Headcount 2007-2008 to 2011-2012



2009-2010

2010-2011

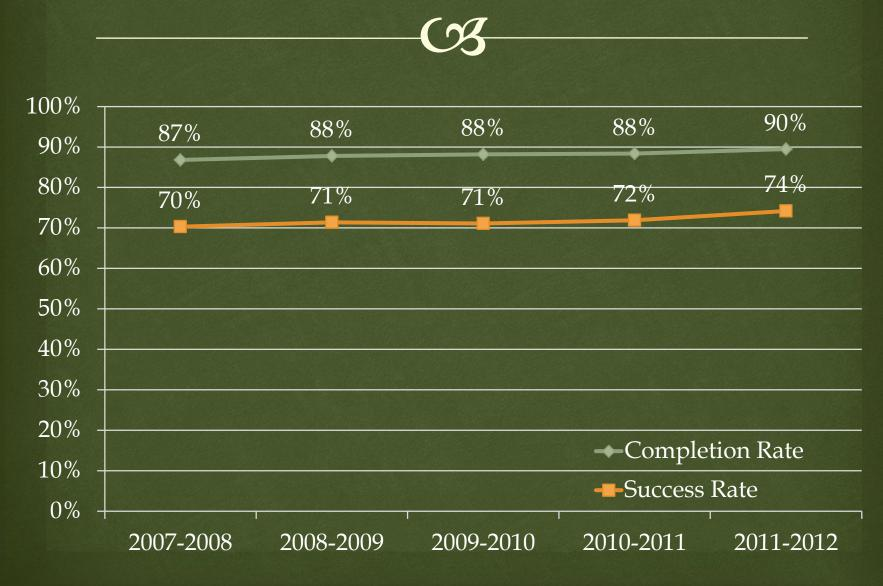
2011-2012

1,000

2007-2008

2008-2009

# CHC Completion & Success Rate 2007-2008 to 2011-2012



#### Educational Master Plan

CB

Our Mission:

To advance the education and success of students in a quality learning environment.

Our Vision:

Be the premiere community college for public safety and health careers and transfer preparation.

# Educational Master Plan - Strategic Directions - C3

#### Student Access and Success

Guide students to achieve their goals and deliver programs and services to meet their needs

#### **Alnclusiveness**

- Seek, welcome, and respect diversity and promote inclusiveness
- - **Excellence** in teaching
  - **Ongoing** assessment

# Educational Master Plan - Strategic Directions

#### ∝Enrollment Management

- © Dynamic balance of needs and resources
- Strategic alignment of new courses and programs

#### <sup>™</sup>Community Value

- © Enhance the College's value to the community
- Effective, Efficient, and Transparent Processes
  - © Planning and decision making that are collaborative, transparent, evidence-based, effective, and efficient

# Educational Master Plan - Strategic Directions

#### <sup>™</sup>Organizational Development

- © Optimize human resource capacity and manage change proactively
- - S Effective use of existing resources
  - Seek and acquire additional resources
  - Maximize resource capacity related to facilities, technology, and other infrastructure

### Educational Master Plan Where We Are Now

#### OB

#### ≈157 Actions

- 89 are Complete or Complete/Ongoing (57%)
- 34 are Underway (22%)

#### **Quantitative Effectiveness Indicators**

- © 17 2013-2014 Targets
- © 10 Have Been Reached (59%)
- 2 Have Made Progress Toward (12%)

#### Accreditation Sanctions Addressed



- Award-winning Planning & Program Review Process
- **≪**Assessment Cycles
  - © Courses: 100% defined; 66% ongoing assessment
  - © Programs: 100% defined; 47% ongoing assessment
  - © ILOs: 100% defined; 50% ongoing assessment
- ∝Ed Master Plan
- Collection and Use of Data
- RProcess for Consistent "Check Up" and Preparation for Self Evaluation Report

# College Financial Overview

CB

CHC Three Year Budget							
	2012 - 2013	2011 – 2012	2010 - 2011				
CHC Allocation	\$18,079,217	\$17,286,346	\$19,672,441				
Actuals	\$18,886,866 (est. actual)	\$17,724,777	\$18,134,954				
Deficit/Fall Out	(\$807,649)	(\$438,431)	\$1,537,487				

#### Resource Development & Foundation

#### OB

#### ∝Strategic Plan

- Mission: Enhancing Educational Excellence
- Vision: To Become a Major Partner in Funding Educational Excellence
- ∝Goal 2: Increase Opportunities for Students
- ∝Goal 3: Increase Alumni Involvement

#### Grants

#### OB

- Title V HSI Transfer Preparation Grant \$3,119,000 over five years
- STEM Pathways

  \$4,350,000 over five years
- National Endowment for the Humanities \$280,000 over four years for Arabic Studies
- ∝San Manuel
  - \$189,693 in 2011-2012
  - ©\$ \$200,000 in 2010-2011

#### Grants



☑Diversity in the Inland Empire from California Council for the Humanities

**S** \$10,000

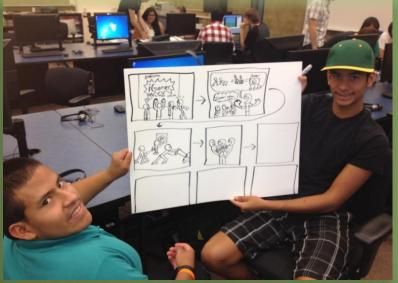
**S** \$17,500

**CCTE** Transitions

**S** \$46,970









# Facilities - Completed

CB

- MSA Annex Math and Microbiology
- Solar Farm
- Parking Lots and Lighting
- **∝**Infrastructure
- **@Library Demo**
- Callearning Resource Center
- *∝*Aquatics Center



Facilities – New (2013 – 2016)




New CTE Building





New Construction

#### **Future**



#### Facilities - Renovations



- ∞PAC
- **RELADM**
- **CRSSA**
- Student Center/Cafeteria
- C&M&O
- Others as funding becomes available

### Facilities Impact

CB

- ∝Provides between 45 60 new or remodeled rooms
  - ©Up to 15 more rooms
- ∝Minimum of 3 large lecture halls
- Replaces small classrooms with medium classrooms
- «Adds "student success" spaces
- Improves efficiency and sustainability

### Technology



- Connectivity to all buildings (10 Gigs)
- caWireless access on 90% of campus
- Computer replacement plan progress each year over the past 7 years
- **≈**Smart classrooms
- computer classrooms
- Callaptops and e-books in Respiratory

### Professional Development

CB

- Theme for 2012-2013: Diversity and Inclusiveness
- Moving towards a long term plan

#### CB

#### Focusing on:

- Highlights that reflect departments & disciplines

OB

Integration of Instruction and Support Services

Renhanced Transfer
Programs and Services

RExpanded Honors
Programs

Alignment with K-12

Student Services
Enhancements





Added CSU Transfer
Degrees

4 pending

Curricular changes in Math and English

Reducing time to complete basic skills

#### Active student life

**Associated Students** 

**CS** AGS





**S** Day of Advocacy

Sand Canyon Review



- RHighly reputable Public Safety and Allied Health Programs
- Student involvement in Fine Arts and refocused curriculum on transfer

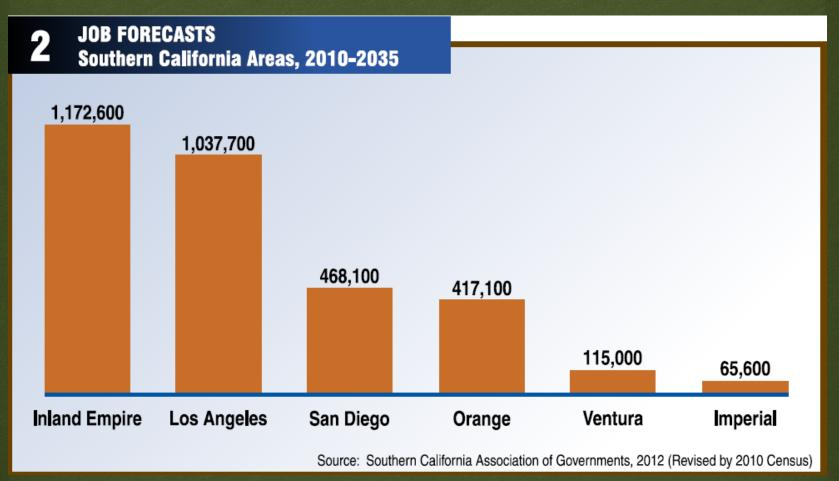
# Perkin's Job Placement Rates

CB

	20	007 to	2009	20	008 to 2	2010	20	009 to 2	011
Program	#	N	JPR	#	N	JPR	#	N	JPR
Accounting	15	22	68.2	14	14	100.0	16	18	88.9
<b>Business Management</b>	7	10	70.0	11	13	84.6	7	8	87.5
<b>Computer Information Systems</b>	13	16	81.3	21	27	77.8	12	18	66.7
Other Information Technology	6	9	66.7	6	7	85.7	11	17	64.7
Respiratory Care/Therapy	55	65	84.6	27	29	93.1	34	36	94.4
Radiologic Technology	11	13	84.6	10	10	100.0	9	13	69.2
<b>Emergency Medical Services</b>	78	85	91.8	217	240	90.4	166	222	74.3
Paramedic	25	25	100.0	47	47	100.0	40	42	95.2
CDE	9	15	60.0	12	16	75.0	6	16	42.9
Administration of Justice	8	12	66.7	9	10	90.0	7	11	63.6
Fire Technology	69	77	89.6	78	82	95.1	49	66	74.2
<b>Total Job Placement Rate</b>	296	349	84.8	452	495	91.3	357	467	76.4

#### 2010-2035 Job Forecasts





Source: IE Quarterly Economic Report. (2012). San Bernardino Associated Governments (SANBAG), 24(3), Retrieved October 18, 2012 from http://sanbag.ca.gov/news/publications/03-2012\_QER.pdf

# Fastest Growing Jobs

#### CB

#### **Computer and Information job sector**

- © 2011 to 2016: 26,495 new jobs
- S Largest need: Cyber Security experts

#### Mobile Media is a rapidly emerging field

- Graphic Designers, IT Project Managers, Web Developers, etc.
- © 2011 to 2012: 13,000 new jobs in California

### Fastest Growing Jobs



- ©Despite the recession, the solar industry is somewhat insulated, experiencing significant growth since 2006
  - 2,000 solar firms employ nearly 50,000 workers in California
  - Will add 18,000 24,000 jobs over the next three years, an increase of 49%

# Top CHC Degrees and IE Job Outlook (2008 to 2018)

Degree Title	NAICS* Description and/or Comment	Transfer	New Jobs from 2008 to 2018	Number of Degrees Awarded 2009 to 2012
Liberal Arts/CSU	Being phased out	Yes		178
Health Sciences (Prepares students for nursing, dental hygiene, and other)	Dental Hygienists, Home Health Aides, Licensed Vocational Nurses, RN	Yes	8,040+	104
Respiratory Care	Respiratory Therapists	No	400	91
Social Science	Prepares students to transfer into social science majors	Yes		90
Liberal Studies (Teacher Prep Degree)	Kinder, Elementary, Middle, Secondary	Yes	5,210+	65
Business Administration	Bookkeeping, Accounting, & Auditing Clerks; Financial Managers	Yes	890+	58
Fire Technology	Fire Fighters	Yes	520	55
Sociology	Prepares students to transfer into sociology or related field	Yes		48
Multiple Sciences (Emphasizes role of scientific inquiry, science, and technology)		Yes		44
Emergency Medical Services	Designed for paramedics	Yes	377	31

The "+" indicates that there are additional job types that this degree can lead to employment in that are not included here.

# Top CHC Certificates and IE Job Outlook (2008 to 2018)

Certificate Title	NAICS* Description New Jobs from 2008 2018		Number of Certificates Awarded 2009 to 2012	
EMT-I (Basic life support in pre- hospital setting)	Emergency Medical Technicians and Paramedics	490	428	
Mobile Intensive Care Nurse*	Prepares experienced emergency rocinteract with paramedics to direct ca		204	
Firefighter I Basic Training Academy (Entry level Firefighter)	Fire Fighters	520	123	
EMT-Paramedic	Emergency Medical Technicians and Paramedics	490	83	
Radiologic Technology	Radiologic Technologists and Technicians	310	33	
CIS Cisco Certified Network, CISCO Certification, 3D Computer Animation, Programming	According to COE, jobs related to Cybersecurity will have a 7% growth rate from 2011 to 2016	26,495	41	
Associate Teacher	Preschool Teachers, Except Special Education	320	14	
Web Design (Entry Level)	Information Security Analysts, Web Developers, and Computer Network Archite (BA Degree)	500	3	
American Sign Language	Interpreters and Translators 130		3	

### Desired New Programs

Program Title	Rationale	Job Outlook	Statewide New Jobs from 2010 to 2020		
Arabic	Transfer into CSUSB Arabic Studies pro	gram			
AS in Computer Science	Designed to meet the needs of students transferring to a four-year university who intend to major in Computer Science and Computer Engineering	to a four-year university According to COE, jobs related to to major in Computer 2011 to 2016			
Dance			100		
Digital Media			1,900		
Emergency Management – PBSF	Designed for individuals concerned with disaster response and training employees to handle emergencies	Emergency Management Directors	Currently Not Available		
Environmental Science	Alternative Energy (e.g.: Solar)	In just three years industry is expected to add almost 6,000 jobs in IE and over 24,000 in state.	24,000		
GIS					
Kinesiology	Partnership between PE/Health and Science and meets a demand for AS-T				
Multicultural Studies	Satisfies a GE requirement and our focus on inclusiveness				
Pre-Engineering	Transfer program to Cal Poly and UCR	220 jobs in IE in next 10 years that require AA/AS or less and 4,100 in state.	4,100		
Sports Clubs	Swimming, Water Polo, Tennis (Alignment with K-12, Community Colleges, and 4-Year)				

#### Conclusion



- RPotential for meeting growing demand
- Focused on helping students be successful and achieve their goals
- Bolstering external financial streams
- Calcion's share of programs align with job market, transfer, and requisite skills
- RProspects for developing some new programs
- Maintaining a beautiful campus