

GRADUATION EXIT SURVEY RESULTS

Spring 2018

Prepared by Artour Aslanian October 18, 2018 RRN: 1895

Graduation Exit Survey Results

Spring 2018

Introduction

The Crafton Hills College (CHC) Office of Resource Development in coordination with the Transfer Center, the HSI STEM grant program, and the Office of Institutional Effectiveness, Research, and Planning (OIERP) developed a survey to measure graduating students' perceptions of CHC, post-award outcomes such as transfer and employment, and interest in alumni services. Information provided by the results will be used to inform the continued improvement of CHC's alumni program and transfer services.

Summary of Results

- 100% of respondents either agreed or strongly agreed that their experience as a student at CHC was enriching.
- 98% of respondents either agreed or strongly agreed that their certificate and/or degree would help them be competitive in the workforce.
- Twenty-four percent of respondents were employed full-time and 55% are employed part-time.

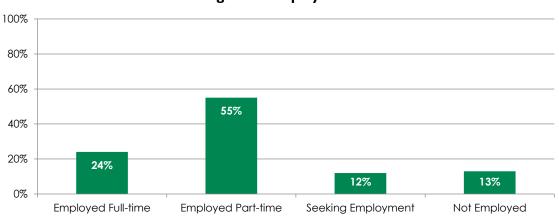


Figure I. Employment status.

Note: Respondents may have selected multiple responses.

Ninety-three percent of respondents planned to transfer to a four-year institution, and 43% planned to work.

93%
60%
40%
40%
20%
0%

Figure 2. Plans after graduating.

Note: Respondents may have selected multiple responses.

Transfer to a four-

year institution

Work

Fifty percent of respondents planned to transfer to the California State University with 43% of respondents planning to transfer to California State University, San Bernardino. Additionally, 41% of respondents planned to transfer to a private or other in-state institution. Seventeen percent planned to transfer to the University of California.

Join the military

Volunteer

Start or raise a

family

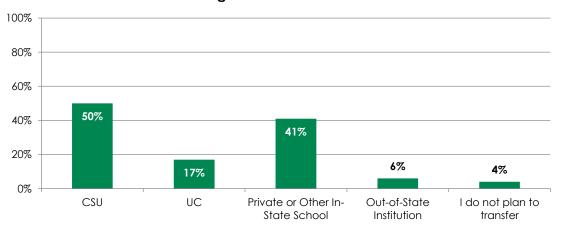


Figure 3. Transfer institutions.

Note: Respondents may have selected multiple responses. Missing responses excluded

 Seventy-six percent of respondents identified transfer to a four-year university as their CHC educational goal, and 54% identified obtaining an associate's degree as their CHC educational goal.

76%

76%

54%

Transfer to a four-year institution

Associate Degree

Certificate

Figure 4. CHC educational goals.

Note: Respondents may have selected multiple responses. Missing responses excluded

- Eighty-eight percent of respondents believe they achieved their CHC educational goal.
- Thirty percent of respondents identified a bachelor's degree as their ultimate educational goal, and 64% of respondents identified a graduate degree as their ultimate educational goal.

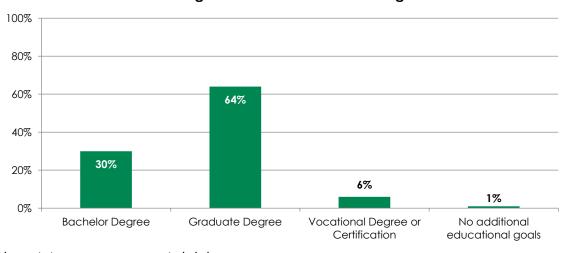


Figure 5. Ultimate educational goals.

Note: missing responses were not included

- Forty-seven percent of respondents would like to receive additional information about major campus events, 36% would like to receive additional information about community service projects.
- Sixty-one percent of respondents stated the primary reason for attending alumni events would be to stay connected with CHC, 60% stated that they would do so to see faculty.
- Regarding their overall experience at CHC, one respondent stated, "It was memorable! Crafton Hills has an amazing faculty that will help and support you. Thank you EOPS and thank you Ms. [Name]!"
- One respondent advised new CHC students that "College isn't about intelligence, it's about endurance!! Don't give up no matter how long it takes!!" Another respondent advised, "Meet with an advisor to map out a student ed plan. Set goals! Use all student success tools. Go to SI sessions! Study, study, study!"

Methodology

The survey was administered to students attending the Graduate's Breakfast and Transfer Recognition Luncheon in Spring 2018. The survey included four Likert-scale questions which asked respondents' level of agreement with various statements about their experiences at CHC. Nine multiple-choice questions asked for respondents' employment status, plans after graduation from CHC, transfer plans, attainment of their CHC educational goal(s), their ultimate educational goal(s), and interest in alumni events. Two open ended questions invited respondents to provide comments regarding their overall experience at CHC and advice to incoming new students. One hundred ten responses were received. Questions shown in tables 2, 3, 4, 7, 8, 9, and 10 allowed respondents to select multiple responses, therefore the sum of percentages equals greater than 100%. The percent (%) in these tables is calculated as the number of responses (#) divided by the total number of responses to the question.

Findings

Table I illustrates respondents' level of agreement with various statements about their experience at CHC. All respondents either agreed or strongly agreed that their experience as a student at CHC was enriching and that if they could start their education over, they would attend Crafton Hills College again. Additionally, 98% of respondents either agreed or strongly agreed that their certificate and/or degree would help them be competitive in the workforce.

Table I. Level of agreement with various statements regarding experiences at CHC.

| Statement | Str Agı | ongly ree | Ag | ree | Dis | agree | | ongly agree | |
|--|------------|--------------|----|------|-----|-------|---|----------------|-------|
| | # | % | # | % | # | % | # | % | Total |
| My overall experience as a student at Crafton Hills College was enriching | 77 | 70.6 | 32 | 29.4 | 0 | 0.0 | 0 | 0.0 | 109 |
| My overall experience as a student at Crafton Hills College exceeded my expectations | 63 | 57.3 | 43 | 39.1 | 4 | 3.6 | 0 | 0.0 | 110 |
| If I could start my education at Crafton over, I would attend Crafton Hills College again. | 87 | 79.8 | 22 | 20.2 | 0 | 0.0 | 0 | 0.0 | 109 |
| My certificate and/or degree will help me to be competitive in the workforce. | 78 | 72.2 | 28 | 25.9 | 2 | 1.9 | 0 | 0.0 | 108 |

Note: '#' denotes the number of respondents who selected the specific response to each statement, and '%' is the '#' divided by the total number of responses for each statement.

Table 2 illustrates respondents' employment status at the time of graduation. Fifty-six percent of respondents were employed part-time, and 24% of respondents were employed full-time. Thirteen percent were not employed at all.

Table 2. Employment status.

| Status | # | % |
|------------------------|-----|-------|
| Employed Full-time | 26 | 23.6 |
| Employed Part-time | 61 | 55.5 |
| Seeking Employment | 13 | 11.8 |
| Not Employed | 14 | 12.7 |
| Total # of Respondents | 110 | 100.0 |

Table 3 illustrates respondents' plans after graduation from CHC. Ninety-three percent of respondents planned to transfer to a four-year institution, and 43% of respondents planned to work.

Table 3. Plans after graduation from CHC.

| · · · · · · · · · · · · · · · · · · · | | | | |
|---------------------------------------|-----|-------|--|--|
| Plan | # | % | | |
| Transfer to a four-year institution | 102 | 92.7 | | |
| Work | 47 | 42.7 | | |
| Join the military | 0 | 0.0 | | |
| Volunteer | 18 | 16.4 | | |
| Start or raise a family | 6 | 5.5 | | |
| Total # of Respondents | 110 | 100.0 | | |

Table 4 identifies respondents' CHC educational goals. Seventy-six percent of respondents identified transfer to a four-year university as their CHC educational goal, and 54% identified obtaining an associate's degree as their CHC educational goal.

Table 4. CHC educational goals.

| CHC Educational Goal | # | % |
|-------------------------------------|-----|-------|
| Transfer to a four-year institution | 84 | 76.4 |
| Associate Degree | 59 | 53.6 |
| Certificate | 6 | 5.5 |
| Total # of Respondents | 110 | 100.0 |

Table 5 illustrates respondents' CHC educational goal attainment. Eighty-eight percent of respondents believe they achieved their CHC educational goal.

Table 5. CHC educational goal attainment.

| Achieved CHC educational goal | # | % |
|--------------------------------|-----|-------|
| Yes | 95 | 88.0 |
| No, I have a little more to go | 13 | 12.0 |
| Total | 108 | 100.0 |

Table 6 identifies respondents' ultimate educational goals after CHC. Sixty-four percent of respondents identified a graduate degree as their ultimate educational goal, and 30% identified a bachelor's degree as their ultimate educational goal.

Table 6. Ultimate educational goals.

| Ultimate educational goals | # | % |
|------------------------------------|-----|-------|
| Bachelor Degree | 32 | 29.9 |
| Graduate Degree | 68 | 63.6 |
| Vocational Degree or Certification | 6 | 5.6 |
| No additional educational goals | I | 0.9 |
| Total | 107 | 100.0 |

Table 7 identifies to which four-year institutions respondents planned to transfer. Forty-three percent of respondents planned to transfer to California State University, San Bernardino. Eleven percent of respondents planned to transfer to another in-state institution. Overall, 50% of respondents planned to transfer to the California State University, and 17% planned to transfer to the University of California.

Table 7. Transfer institutions.

| Institution | # | % |
|----------------------------|-----|-------|
| CSU San Bernardino | 47 | 43.I |
| Cal Poly Pomona | 2 | 1.8 |
| Other CSU | 6 | 5.5 |
| UC Riverside | 10 | 9.2 |
| Other UC Campus | 9 | 8.3 |
| Cal Baptist University | 3 | 2.8 |
| La Sierra University | 2 | 1.8 |
| University of La Verne | 6 | 5.5 |
| Loma Linda University | 16 | 14.7 |
| University of Redlands | 6 | 5.5 |
| Other In-State Institution | 12 | 11.0 |
| Out-of-State Institution | 6 | 5.5 |
| I do not plan to transfer | 4 | 3.7 |
| Total # of Respondents | 109 | 100.0 |

Table 8 identifies of respondents who planned to transfer to a four-year institution, the major(s) they declared or planned to declare. Thirty-two percent of respondents declared or planned to declare a major in the Health & Medicine area, and 22% of respondents declared or planned to declare a major in the Social Sciences area.

Table 8. Declared or planned to declare majors.

| Majors | # | % |
|--|-----|-------|
| Arts & Humanities | 14 | 13.5 |
| Business | 12 | 11.5 |
| Health & Medicine | 33 | 31.7 |
| Hospitality & Personal Services | 0 | 0.0 |
| Multi-/Interdisciplinary Studies | 9 | 8.7 |
| Public & Social Services | П | 10.6 |
| Science, Technology, Engineering & Mathematics | 16 | 15.4 |
| Social Sciences | 23 | 22.1 |
| Total # of Respondents | 104 | 100.0 |

Table 9 identifies the types of future events respondents would like to receive information about. Forty-seven percent of respondents would like to receive additional information about major campus events. Thirty-six percent of respondents would like to receive additional information about community service projects.

Table 9. Future event interest.

| Events | # | % |
|--|----|-------|
| Professional development (resume writing, job fairs, etc.) | 27 | 32.5 |
| Community service projects | 30 | 36.1 |
| Theatre or art shows | 24 | 28.9 |
| Community speaker presentations | 12 | 14.5 |
| Fundraising | 18 | 21.7 |
| Connecting with current CHC students | 20 | 24.1 |
| Financial planning | 14 | 16.9 |
| Reunion for program of study | 23 | 27.7 |
| Major campus events | 39 | 47.0 |
| Total # of Respondents | 83 | 100.0 |

Table 10 identifies the primary reason respondents listed for attending an alumni event. Sixty-one percent of respondents stated the primary reason for attending alumni events would be to stay connected with CHC. Sixty percent of respondents indicated the primary reason for attending alumni events would be to see faculty.

Table 10. Reasons for attending an alumni event.

| Reasons | # | % |
|-------------------------------------|----|-------|
| To see classmates | 47 | 49.5 |
| To see faculty | 57 | 60.0 |
| To network with fellow alumni | 37 | 38.9 |
| To grow professionally | 45 | 47.4 |
| To stay connected with CHC | 58 | 61.1 |
| To explore ways to give back to CHC | 39 | 41.1 |
| Total # of Respondents | 95 | 100.0 |

Respondents were provided an opportunity to offer comments about their experience at CHC. Twenty-nine respondents provided comments, 22 (76%) of respondents provided positive comments about their experiences at CHC that involved faculty, staff, and student services. One respondent noted that "Crafton has given me an amazing opportunity to pursue my college education, I grew and learned so much." Six (21%) respondents provided suggestions for improvement. These suggestions were directed towards student services and another towards an academic program. One student stated "I wish that all departments: Admissions, Financial Aid, and Counseling would state the same thing instead of the usual 'you have to do that' in which information can be wrong." A list of complete responses is provided in Table 11.

Table 11. Comments regarding student experiences at Crafton.

Positive Comments (n=22)

Absolutely amazing experience!

After attending CHC for one year, I'll be graduating with my A.S.!! Most importantly, I met my current girlfriend here :) <3

Crafton has given me an amazing opportunity to pursue my college education, I grew and learned so much

Crafton is an outstanding school that is underappreciated. I would not be in the position I am now had I not enrolled here. I would honestly consider coming back to teach here after I get my degree:)

Crafton will forever hold a special place in my heart!! Forever grateful for Crafton and professors <3 !!!

EOPS and Counseling helped me a lot throughout my years!

Ever since I transferred here my life has changed. I have made life-long friendships. I have had incredible professors! I truly am grateful for Crafton! Thank you for helping me with my dreams!

Great Math department!

I have met so many people here who have changed my life and helped me through my time at Crafton. Many teachers here are wonderful and go out of their way to help students succeed

I love Crafton so much!

I was happy to have passionate and dedicated faculty, who cared about their students and accommodated as much as they could <3

I'm glad I came here. Genuinely, truly happy fate brought me to Crafton

It was memorable! Crafton Hills has an amazing faculty that will help and support you. Thank you EOPS and thank you Ms. [Name]!

My path was clear and perfect to understand and graduate on time

Overall my most positive experience at a school. I made many good friends and had (mostly) good experiences with teachers

Thank you

Thank you staff, faculty (especially [Name]), for a wonderful experience. Thank you EOPS!!!!

Thank you to the staff. Especially my Spanish Professor [Name], English Professor [Name], Math Professor [Name], Professor [Name], and my Counselor [Name] and Therapy Counselor [Name]

The Transfer Center was an amazing help and an amazing resource - Love it <3

The atmosphere here is great and helped keep my mood up. The staff who was always nice to me, thank you so much!

The best college I have ever attended

The staff is very helpful!

Areas for Improvement (n=6)

For personal reasons, I have been on and off for the past eight years since 2010. I've seen the rough beginnings of Crafton's upgrades and improvements. It's been a bumpy ride with Counseling and the Financial Aid department but I stayed strong and was able to graduate with almost no guidance or aid until my last year here. My professors, however, were absolutely amazing

I am extremely disappointed with the Theatre program. I am a Theatre major and attended Crafton for 2 years and was not casted in any shows and constantly felt alienated and undermined. In the show "Doubt", none of the 4 actors were enrolled in the Performance class and one of them did not even attend Crafton. I would cry to [Name] and say this is why I'm studying at a community college. I want to be an educated actor and wanted to acquire skills in this program. [Name] nearly discouraged me from acting. I told him how I can apply to universities with no acting experience and nothing serious on my resume. Very surprisingly, I was accepted to UC Berkeley. It wasn't until then that I realized I am worth something to someone, but I wouldn't suggest the Theatre program to someone who wants to professionally act like me. Maybe I was meant to be ignored at the program because it led me to Berkeley, but something seriously needs to change with the Theatre program.

I wish as an outside student that you have an office for new students to show them ins and outs and what they need to succeed here

I wish that all departments: Admissions, Financial Aid, and Counseling would state the same thing instead of the usual "you have to do that" in which information can be wrong

I wish that the campus were more welcoming of children on campus. Tutoring wont' allow children in the center, classrooms don't accommodate for parents who don't have childcare

Not all teachers are great like medical micro

Miscellaneous (n=1)

Where is [illegible]?

When asked to provide advice to new students, respondents were very encouraging advised others to prioritize schooling, persevere through trials, enjoy their time in college, and meet with counselors to develop an education plan, and seek out support services around campus. One respondent advised, "If you ever face challenges along your journey, keep going. You don't have to face things alone. Find solace within yourself and don't be afraid to seek help from CHC counselors." Another student stated that "Crafton is an amazing place to start off, it gives you a feel for college/university, and it has great programs with many universities if your goal is to transfer." A list of complete responses is provided in Table 12.

Table 12. Advice to new students.

Advice from Students

A few years of hard work in school leads to a successful, easy life, a few years of an easy life will lead to a hard life. Work hard now, so later you don't have to

Always make school a priority! The rest will still be there when you graduate

Always research your teachers. If you don't like the class/teacher then you won't feel motivated. Enjoy the time you spend at Crafton and treasure the memories and friends you make

Anything is possible

Be involved and continue to pursue your career even when obstacles arise

Be relentless. When you enroll and set education plans, hold your counselors accountable. Set appointments ahead of time with the Financial Aid department and have all your facts and questions ready!

Bring a backpack

College isn't about intelligence, it's about endurance!! Don't give up no matter how long it takes!!

Consistency, perseverance, and faith are the keys to success!!!

Continue to pursue your goals, work hard and be humble. Time will pass and you'll be walking across the stage before you know it

Crafton is an amazing place to start off, it gives you a feel for college/university, and it has great programs with many universities if your goal is to transfer

Do your homework and utilize the amazing faculty

Don't be afraid to talk to staff, most are friendly!

Don't drop out!!! Twice as hard to come back and fix your mistakes

Don't give up

Don't stop here

Don't stress

Don't stress about time. You'll finish eventually. Community college is a great option! Wish I did it sooner

Don't worry, take your time and have fun! Also, pass your classes!

Double check what classes you need, check with at least 2 different counselors

Enjoy CHC..You never know what may happen

Enjoy every moment. Never give up

Enjoy the moment. Don't procrastinate. Always go to class.

Find a department chair and meet with them frequently

Get classes done as soon as possible, don't procrastinate, and try to avoid having to re-take classes

Get involved! Take part in class discussions! Enjoy your time here!

Give yourself a break! Communicate with your professors regularly

Go to Crafton and enjoy it. It's a good, cheap, educational way to start your career

Go to tutoring. Make friends in all your classes so you have people to study with. Don't procrastinate

Have fun and decide what to major in as you go

Honestly take all the classes you can and explore everything

If you ever face challenges along your journey, keep going. You don't have to face things alone. Find solace within yourself and don't be afraid to seek help from CHC counselors

It'll be stressful but you can do it. The payoff is amazing

Join a club

Join the Honors program. I would attribute all of my success to my transfer because of all the work the program put me through

Keep away from any distractions

Keep going, utilize the resources provided, they help so much!! You're capable and strong!!

Keep moving forward until you get what you plan

Keep moving forward, never give up on your educational goals

Keep pushing forward - don't take time off, education first

Keep your focus, even when things get tough

Keep your head up and power through! It's over faster than you know it!

Know when to ask for help before it is too big of a problem, there is no shame in getting a hand up

Live. Study. Be honest with yourself. Do your best. Use the school's resources

Look up your professors before taking a class! And don't be afraid to take a class not in your comfort zone. Most importantly, take your time to do things right

Make several appointments with counselors from CHC and where you plan to transfer to so you don't take classes you don't need

Make the most of your college experience. Join clubs, make friends, go to events. It's worth it. Trust

Meet with an advisor to map out a student ed plan. Set goals! Use all student success tools. Go to SI sessions! Study, study, study!

Never give up, where there is a will there is a way!

Never let a failed class deter you from finishing school. Stick with it, it'll make you stronger and more appreciative of the end result

No matter what life throws at you keep going! Finish school! No matter how long it takes! <3:)

No matter what, do not give up! Anything is obtainable with the right mind set. Always strive for growth and stay moving, because movement is growth/life!

Pay attention in class and interact with your professors. They love that!

Purchase your textbooks, join a club, and be active with your school, it makes life fun! Don't procrastinate, sleep is important

See a counselor and try out departments until you find your fit

Stay focused even if you have to take one class. Rush to go in to de

Stay focused, but have fun

Stay focused, don't give up! Communicate with your professors and gotta make friends with classmates! It will help you with attending and make the semester enjoyable!

Stay focused. Two years and be done! You can do it. You have all the support and guidance right here on campus. Good luck! Class of 2018 - Cal Baptist here I come!

Stay persistent, stay focused

Study

Study and stay dedicated! Also take [Name] for Math she's amazing!

Study hard! Look into the resources here

Study hard, never give up, and always stay positive

Study hard. Don't give up!

Study put in that time. Set goals

Study, positive attitude, right mindset!!!

Take English 101 and all Math classes as soon as you can! Don't wait!

Take [Name] for Math

Take advantage of all the services CHC provides and communicate with faculty and staff

Take all the classes you can and enjoy it no matter how long it takes

Take it seriously and stay on top of your classes

Take math courses first to get them out of the way

Take your Math/English first

Talk to [Name] in Transfer Center - best counselor on campus

Talk to professors, meet with counselors, stay in school

Talk to transfer counselors over the CHC counselors - overwhelmed and overworked, difficult to get questions answered. Take more classes here where it's cheap before transferring!

The Tutoring Center is a great resource, and don't be shy to ask professors for help

This school has been there for me and would advise any one struggling in school to attend this college first

Time at Crafton files by, enjoy it as much as you can and don't be scared to get out of your comfort zone

To take advantage of all the amenities and programs or resources that are available to you as a student, it helps tremendously

Work hard to succeed and I would highly recommend doing the EOPS program

Work hard, it pays off

Work hard, try your best. Get connected. Join EOPS. Take opportunities

You never have to accept your life as it comes. You have the power to invent and reinvent yourself at any point of your life should you want a change

You will do great! Be present in your classes, manage your time, and enjoy the journey!

Any questions regarding this report can be directed to the Office of Institutional Effectiveness, Research, and Planning at (909) 389-3331or you may send an email to aaslanian@craftonhills.edu: RRN 1895 SP18 Graduation Exit Survey Report.docx, snGraduatingExitSurvey2018.sav, GraduatingExitSP18.R, RRN 1895 Open-Ended Responses.xlsx